



NOTES: 1. CHECK ALL DIMENSIONS ON SITE


- 2. REFER TO MULTI-TRADE SCHEDULE FOR FINISHES
- 3. ALL FURNITURE SHOWN IN LIGHT GREY IS N.I.C.
- 4. BUILDER TO ALLOW FOR SUFFICIENT STRUCTURE IN WALLS AND CEILINGS TO SUPPORT ALL ITEMS SHOWN INCLUDING ITEMS N.I.C.

5. COLUMN TYPES ONLY INDICATIVE - REFER TO STRUCTURAL DRAWINGS

6. ALL JOINTS BETWEEN IRP & PB TO FLUSHED TOGETHER SO NO VISIBLE JOINT IS SHOWN LEGEND:

LEGENL):
A/C	WALL MOUNTED SPILT AC UNIT
ACT	ADULT CHANGE TABLE
ADJ.	ADJUSTABLE SHELF
A.PAN	AMBULANT PAN
BT	BENCHTOP
BN	BURNER
CJ	CONTROL JOINT
CO	COMMUNICATIONS OUTLET
COMM	COMMUNICATION RACK
CONIN	COVED VINYL SKIRTING
DP	PVC DOWNPIPE
DP	DISHWASHER
E.	FIXED
г. FPB	
	FIXED PANEL BEHIND
FR	FRIDGE
FW	FLOOR WASTE
GR	
GW	GLASS WASHER
HC	HOSE COCK. REFER TO HYD. ENG. DWGS
HB	
HD	
HWU	
IRP	IMPACT RESISTANCE PLASTERBOARD
MIR	MIRROR
MG	MECHANICAL GRILLE. REFER TO MECH. DWGS
MW	MICROWAVE
PART.	TOILET PARTITION
PB	PLASTERBOARD
PC	POWDERCOAT FINISH. REFER TO COLOUR SCHEDUL
PF#	PAINT FINISH. REFER TO COLOUR SCHEDULE
PTD	PAPER TOWEL DISPENSER
RH	RANGE HOOD
R.S	ROLLER SHUTTER
SB	SWITCHBOARD
SD	SOAP DISPENSER
SH.	SHELF (FIXED)
SHO	SOAP DISH
SHR	SHOWER
SK01	PAINTED MDF SKIRTING. PAINT FINISH PF03 UNLESS
	NOTED OTHERWISE
SR	SHOWER ROSE
SM	SHOWER MIXER
S.S	STAINLESS STEEL
TG	TRENCH GRATE. REFER TO HYD. ENG. DWGS
TRH	TOILET ROLL HOLDER
TV	TELEVISION BY SHIRE
UR	URINAL
W.	WINDOW
WT#	CERAMIC WALL TILE. REFER TO COLOUR SCHEDULE

WIT CERAMIC WALL TILE. REFER TO COLOUR SCHEDULE WC TOILET PAN UNI WC UNIVERSAL ACCESS PAN



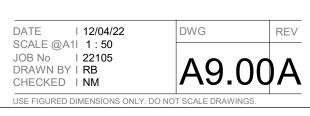
14.04.22	A	Issued to Consultants	NM
04.04.22	-	DD Report	NM
DATE	No.	REVISION	CHKD

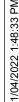
CLIENT Shire of Chittering

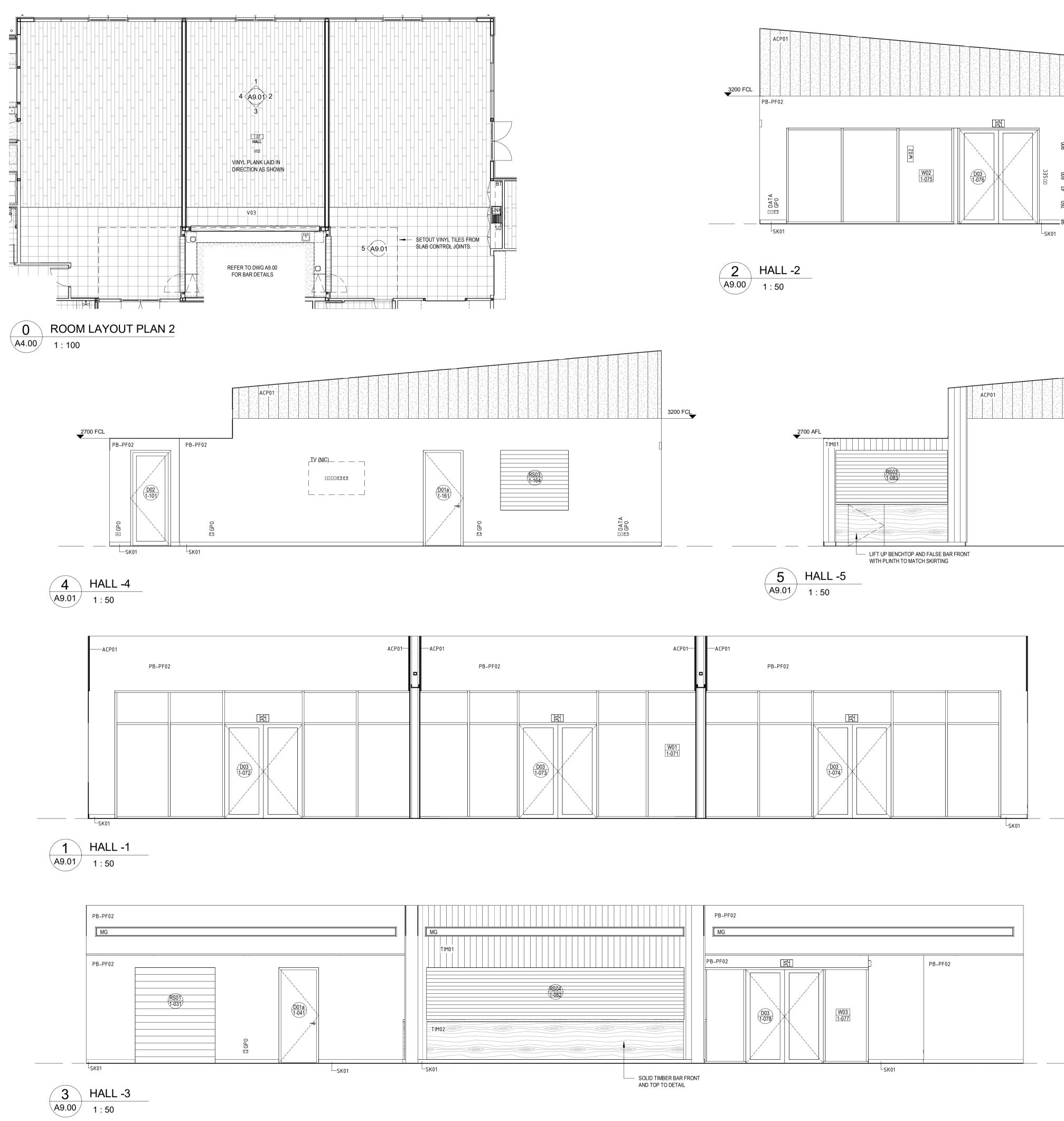


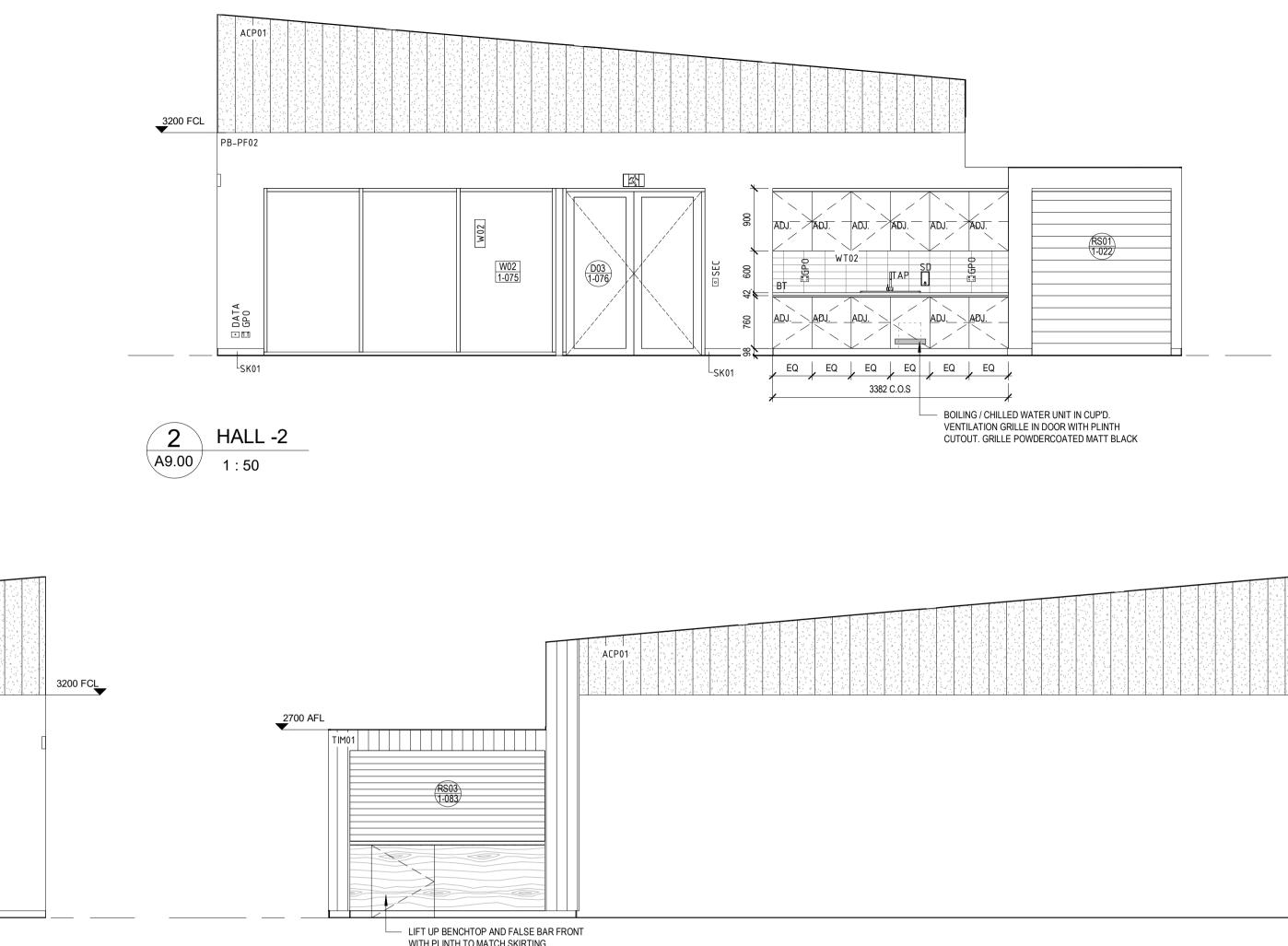
Site Architecture Studio Level 3, 56 William Street, Perth 6000 WA **T** 08 9226 5661 mail@sitearchitecture.com.au l www.sitearchitecture.com.au PROJECT MUCHEA RECREATION CENTRE 48 ARCHIBALD STREET, MUCHEA, WA, 6501

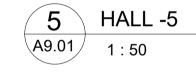
TITLE BUILDING 1 ROOM LAYOUTS & ELEVATIONS

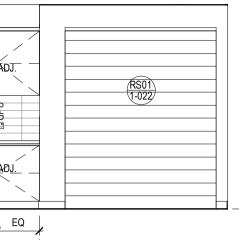












DETAILED PLAN & ELEVATION LEGEND:

NOTES: 1. CHECK ALL DIMENSIONS ON SITE

2. REFER TO MULTI-TRADE SCHEDULE FOR FINISHES

3. ALL FURNITURE SHOWN IN LIGHT GREY IS N.I.C.

4. BUILDER TO ALLOW FOR SUFFICIENT STRUCTURE IN WALLS AND CEILINGS TO SUPPORT ALL ITEMS SHOWN INCLUDING ITEMS N.I.C.

5. COLUMN TYPES ONLY INDICATIVE - REFER TO STRUCTURAL DRAWINGS

6. ALL JOINTS BETWEEN IRP & PB TO FLUSHED TOGETHER SO NO VISIBLE JOINT IS SHOWN	

LEGEND):
A/C	WALL MOUNTED SPILT AC UNIT
ACT	ADULT CHANGE TABLE
ADJ.	ADJUSTABLE SHELF
A.PAN	AMBULANT PAN
BT	BENCHTOP
BN	BURNER
CJ	CONTROL JOINT
co	COMMUNICATIONS OUTLET
COMM	COMMUNICATION RACK
CV	COVED VINYL SKIRTING
DP	PVC DOWNPIPE
DW	DISHWASHER
F.	FIXED
FPB	FIXED PANEL BEHIND
FR	FRIDGE
FW	FLOOR WASTE
GR	GRAB RAIL
GW	GLASS WASHER
HC	HOSE COCK. REFER TO HYD. ENG. DWGS
HB	HAND BASIN
HD	HAND DRIER
HWU	HOT WATER UNIT
IRP	IMPACT RESISTANCE PLASTERBOARD
MIR	MIRROR
MG	MECHANICAL GRILLE. REFER TO MECH. DWGS
MW	MICROWAVE
PART.	TOILET PARTITION
PB	PLASTERBOARD
PC	POWDERCOAT FINISH. REFER TO COLOUR SCHEDULE
PF#	PAINT FINISH. REFER TO COLOUR SCHEDULE
PTD	PAPER TOWEL DISPENSER
RH	RANGE HOOD
R.S	ROLLER SHUTTER
SB SD	SWITCHBOARD SOAP DISPENSER
SH.	SHELF (FIXED)
SHO	SOAP DISH
SHR	SHOWER
SK01	PAINTED MDF SKIRTING. PAINT FINISH PF03 UNLESS
	NOTED OTHERWISE
SR	SHOWER ROSE
SM	SHOWER MIXER
S.S	STAINLESS STEEL
TG	TRENCH GRATE. REFER TO HYD. ENG. DWGS
TRH	TOILET ROLL HOLDER
TV	TELEVISION BY SHIRE
UR	URINAL
W.	WINDOW
WT#	CERAMIC WALL TILE. REFER TO COLOUR SCHEDULE
WC	TOILET PAN
UNI WC	UNIVERSAL ACCESS PAN

Contract Documentation

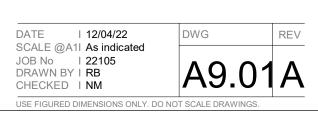
14.04.22	А	Issued to Consultants	NM
04.04.22	-	DD Report	NM
DATE	No.	REVISION	CHKD

CLIENT Shire of Chittering



Site Architecture Studio Level 3, 56 William Street, Perth 6000 WA **T** 08 9226 5661 mail@sitearchitecture.com.au l www.sitearchitecture.com.au PROJECT MUCHEA RECREATION CENTRE 48 ARCHIBALD STREET, MUCHEA, WA, 6501

TITLE BUILDING 1 ROOM LAYOUTS & ELEVATIONS







6. ALL JOINTS BETWEEN IRP & PB TO FLUSHED TOGETHER SO NO VISIBLE JOINT IS SHOWN	
STRUCTURAL DRAWINGS	

LEGENL):
A/C	WALL MOUNTED SPILT AC UNIT
ACT	ADULT CHANGE TABLE
ADJ.	ADJUSTABLE SHELF
A.PAN	AMBULANT PAN
BT	BENCHTOP
BN	BURNER
CJ	CONTROL JOINT
co	COMMUNICATIONS OUTLET
COMM	COMMUNICATION RACK
CV	COVED VINYL SKIRTING
DP	PVC DOWNPIPE
DW	DISHWASHER
F.	FIXED
FPB	FIXED PANEL BEHIND
FR	FRIDGE
FW	FLOOR WASTE
GR	GRAB RAIL
GW	GLASS WASHER
HC	HOSE COCK. REFER TO HYD. ENG. DWGS
НВ	HAND BASIN
HD	HAND DRIER
HWU	HOT WATER UNIT
IRP	IMPACT RESISTANCE PLASTERBOARD
MIR	MIRROR
MG	MECHANICAL GRILLE. REFER TO MECH. DWGS
MW	MICROWAVE
PART.	TOILET PARTITION
PB	PLASTERBOARD
PC	POWDERCOAT FINISH. REFER TO COLOUR SCHEDULE
PF#	PAINT FINISH, REFER TO COLOUR SCHEDULE
PTD	PAPER TOWEL DISPENSER
RH	RANGE HOOD
R.S	ROLLER SHUTTER
SB	SWITCHBOARD
SD	SOAP DISPENSER
SH.	SHELF (FIXED)
SHO	SOAP DISH
SHR	SHOWER
SK01	PAINTED MDF SKIRTING, PAINT FINISH PF03 UNLESS
ORUT	NOTED OTHERWISE
SR	SHOWER ROSE
SM	SHOWER MIXER
S.S	STAINLESS STEEL
TG	TRENCH GRATE. REFER TO HYD. ENG. DWGS
TRH	TOILET ROLL HOLDER
TV	TELEVISION BY SHIRE
UR	URINAL
W.	WINDOW
WT#	CERAMIC WALL TILE. REFER TO COLOUR SCHEDULE
WC	TOILET PAN

14.04.22	A	Issued to Consultants	NM
04.04.22	-	DD Report	NM
DATE	No.	REVISION	CHKD